

# 8/3 WAY DIRECTIONAL VALVES KV

- NG 6
- Up to 250 bar [3 625 PSI]
- Up to 50 I/min [13.2 GPM]
- Plug-in connector for solenoids to ISO 4400.
- Threaded connections to ISO 9974 (Metric), ISO 1179 (BSPP/Gas), ISO 11926 (UNF).
- Protection of solenoid IP65 to EN 50529 / IEC 60529.
- Fulfil EMC (89/336/EEC).



KV-8/3-6

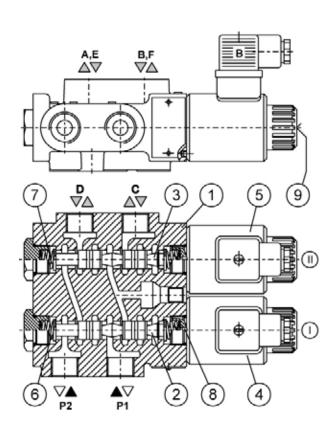
#### Operation

Directional valves type KV with direct solenoid operation control the direction of the hydraulic medium flow. They are mostly used as link between three consumers and the basic directional valve, when we wish to control both consumers alternately by means of one basic directional valve.

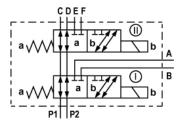
The KV type directional valves consist of a housing (1), a control spool (2,3), two solenoids (4,5) with return spring (6,7). Change-over to one of the operating positions is done by combination of operation of solenoids (4,5), whereby the solenoid plunger acts on the control spool (2,3) via the operating pin (8), thus clearing the corresponding flow ways and establishing respective links between the ports P1, A, B, C, D, E, F and P2, as seen forth in the schematic diagram of a mounting example.

When the solenoid (4,5) is de-energized, the control spool (2.3) is returned to their neutral position by the return spring (6,7).

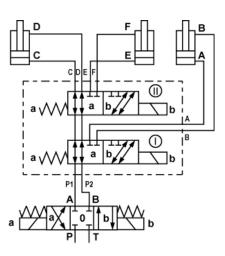
The change-over can also be done manually by pressing the emergency manual override (9).



## **Hydraulic symbol**



#### **Mounting example**



22/03/19

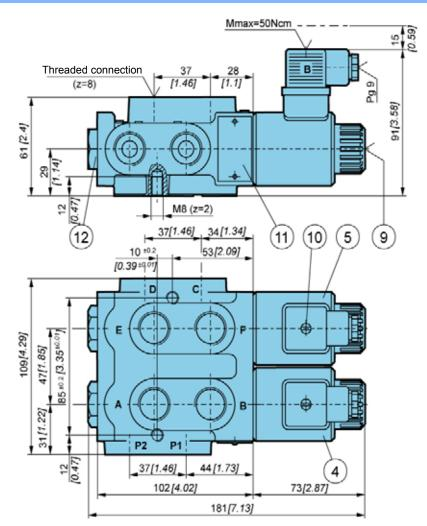


## **Features**

Hydraulic		
Size		6
Flow rate	L/min [GPM]	50 [13.21]
Operating pressure	bar [PSI]	250 [3 625]
Oil temperature range	°C [°F]	-20 to +70 [-4 to +158]
Viscosity range	mm²/s [SUS]	15 to 380 [3.24 to 82]
Mounting position		Optional
Mass	kg [lb]	3,8 [8.38]
Filtration	NAS 1638	8

Electrical			
Supply voltage		V	12, 24 DC
Power (12 V		W	29
	(12 V DC supply voltage)		36
Switching frequency		1/h	15000
Ambient temperature		°C [°F]	to +50 [to +122]
Coil temperature		°C [°F]	to +180 [to +356]
Duty cycle			Continuous

## **Dimensions**

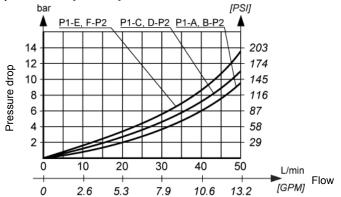


- 4.5. Solenoid "b" MR-0459. Emergency manual override10. Plug-in connector «b» black
- 11. Nameplate
- 12. Valve cap

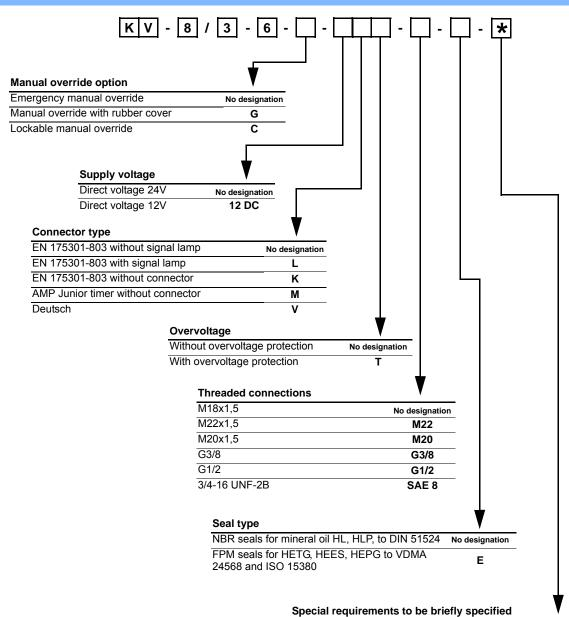
214 22/03/19

**△P-Q Performance curves** 

Measured at 50°C [122°F] and viscosity of 32 mm<sup>2</sup>/s [148 SUS].



#### **Model code**



22/03/19 215