

You have just become the owner of one of the latest in the line of DOSATRON proportional dosing pumps and we congratulate you on your choice.

The development of this model is the result of over 30 years experience. Our engineers have placed the DOSATRON series at the forefront of technical development in the field of non-electric proportional dosing pumps.

The choice of materials used in manufacture was most meticulous in order to resist chemical attack from the great majority of injectable products on the market. This DOSATRON will, as time goes by, prove itself to be a most faithful ally.

A little care and attention, regularly spent, will guarantee you an operation in which the word breakdown has no place.

PLEASE, THEREFORE, READ THIS MANUAL CAREFULLY BEFORE PUTTING THE DOSATRON INTO OPERATION.

Important !

The complete model reference and the serial number of your DOSATRON is stamped **on the pump body**. Please record this number in the space below and refer to it when you call your distributor for information, parts, and service.

| Ref. # | | | |
|---------------|-------|-------|-------|
| Serial # | | | |
| Purchase Date | | | |
| ••••• | ••••• | ••••• | ••••• |

SPECIFICATIONS

| D 07 RE 125D 07 RE 5Practical operating flow range*: $51/h \text{ mini} \cdot 700 1/h \text{ maxi}$ *For operating unit with other fluids than water, please contact us. $[0.022 \text{ US GPM- 3 US GPM]}$ Operating pressure: $0.30 \cdot 6$ $0.30 \cdot 6$ bar $0.30 \cdot 6$ $0.30 \cdot 6$ PSI $4.3 \cdot 85$ $4.3 \cdot 85$ Externally adjustable injection rate: $0.15 \cdot 1.25$ $0.8 \cdot 5.5$ $\%$ $0.15 \cdot 1.25$ $0.8 \cdot 5.5$ ratio $1:128 \cdot 1:20$ Concentrated additive injection:Mini $1/h \cdot Maxi 1/h$ $0.0075 \cdot 8.75$ $0.45 \cdot 21.8$ Package contents: $1 \text{ Compact Dosatron - 1 mounting bracket - 11 transparent suction tube 175 cm long [69"], \emptyset \in x 9 \text{ mm } [1/4"id x 3/8" od] - 1Package weight:1 \text{ kg } [2.2 \text{ us lbs}]Generating the unit with higher temperatures, please contact us.Moinimum operating water temperature:5^{\circ}C [104^{\circ}F]for operating the unit with higher temperatures, please contact us.Minimum operating water temperature:5^{\circ}C [41^{\circ}F]Dosing rate:i.e. Adjustment at 1\% = 1: 100Pressure loss:0.3 - 1.4 \text{ bar } [4.3 - 20.3 \text{ PSI}]OTHER INTEGRATED FUNCTIONSIntervalInlet/outlet connections:3/4" M : BSP-NPT \emptyset 20 x 27 mmBuilt-in airbleeder:yesMOTORNotralic pistonHydraulic motor capacity:0.225 I [0.059 \text{ US Gallons}] (1 cycle)DOSINGSelf-priming:Injection :internalInjection :simple ef$ | SPECIFICATIONS | | | | |
|--|---|-------------------------------|------------------------|--|--|
| **For operating unit with other fluids than water, please contact us. [0.022 US GPM- 3 US GPM] Operating pressure: bar 0.30 - 6 0.30 - 6 bar 0.30 - 6 0.30 - 6 0.30 - 6 PSI 4.3 - 85 4.3 - 85 Externally adjustable injection rate: % 0.15 - 1.25 0.8 - 5.5 ratio 1 : 666 - 1 : 80 1 : 128 - 1 : 20 Concentrated additive injection: Mini I/h - Maxi I/h 0.0075 - 8.75 0.8 - 38.5 US FL oz/min 0.0042 - 5 0.45 - 21.8 Package contents: 1 Compact Dosatron - 1 mounting bracket - 1 transparent suction tube 175 cm long [69"], ø 6 x 9 mm [1/4"id x 3/8" od] - 1 owner's manual Package size: 16 x 33 x 18.5 cm (6 5/16" x 13" x 7 1/4"]) Package weight: 1 kg [2.2 us Ibs] CENERAL Maximum operating water temperature: 40°C [104°F] for operating the unit with higher temperatures, please contact us. Minium operating water temperature: Maximum operating water temperature: 1 V concentrate into 100 V water Average dosing accuracy: +/- 5% (charts on demand) Repeatability: +/- 5% (charts on demand) Pressure loss: 0.3 - 1.4 bar [4.3 - 20.3 | | D 07 RE 125 | D 07 RE 5 | | |
| Operating pressure: barbar0.30 - 60.30 - 6PSI4.3 - 854.3 - 85Externally adjustable injection rate: %0.15 - 1.250.8 - 5.5ratio1 : 666 - 1 : 801 : 128 - 1 : 20Concentrated additive injection: Mini I/h - Maxi I/h 0.0075 - 8.750.8 - 38.5Output: 128 - 1 : 20Concentrated additive injection: Mini I/h - Maxi I/h 0.0042 - 50.45 - 21.8Package contents: 1 Compact Dosatron - 1 mounting bracket - 1 transparent suction tube 175 cm long [69"], ø 6 x 9 mm [1/4"id x 3/8" od] - 1 owner's manual Package size: 16 x 33 x 18.5 cm (6 5/16" x 13" x 7 1/4"]) Package weight: 1 kg [2.2 us lbs]GENERAL Maximum operating water temperature: Moinimum operating water temperature: 0 = 1 V concentrate into 100 V water = 1 V concentrate into 100 V water = 1 V concentrate into 100 V waterAverage dosing accuracy: +/- 5% (charts on demand) Repeatability: Pressure loss:0.3 - 1.4 bar [4.3 - 20.3 PSI]OTHER INTECRATED FUNCTIONS Inlet/outlet connections: Motor : Hydraulic motor capacity:0.225 I [0.059 US Gallons] (1 cycle)DOSING Injection : Injection : Injection : Self-priming: Maximi wiscosity of concentrate:400 cSt at 20°C [68°F] Max. vertical or horizontal suction of the concentrate: 4 m [13ft] | | | | | |
| bar 0.30 - 6 4.3 - 85 4.3 - 85 Externally adjustable injection rate: % 0.15 - 1.25 0.8 - 5.5 ratio 0.15 - 1.25 0.8 - 5.5 1 : 128 - 1 : 20 Concentrated additive injection: Mini I/h - Maxi I/h 0.0075 - 8.75 0.45 - 31.8 Package contents: 1 Compact Dosatron - 1 mounting bracket - 1 transparent suction tube 175 cm long [69"], ϕ 6 x 9 mm [1/4"id x 3/8" od] - 1 owner's manual Package size: 16 x 33 x 18.5 cm (6 5/16" x 13" x 7 1/4"]) Package weight: 1 kg [2.2 us lbs] CENERAL Maximum operating water temperature: 40°C [104°F] for operating the unit with higher temperatures, please contact us. Minimum operating water temperature: 5°C [41°F] Dosing rate: i.e. Adjustment at 1% = 1 : 100 = 1 V concentrate into 100 V water Average dosing accuracy: +/- 5% (charts on demand) Repeatability: +/- 3% (API Standard) Pressure loss: 0.3 - 1.4 bar [4.3 - 20.3 PSI] CHER INTECRATED FUNCTIONS Inlet/outlet connections: 3/4" M : BSP-NPT ϕ 20 x 27 mm Built-in airbleeder: yes MOTOR Motor : hydraulic piston Hydraulic motor capacity: 0.225 I [0.059 US Gallons] (1 cycle) DOSING Injection : internal Dosing plunger: simple effet, injection on the upstream Injection check valve: spring-loaded cone SUCTION Self-priming: yes Maximi viscosity of concentrate: 400 cSt at 20°C [68°F] Max vertical or horizontal suction of the concentrate: 4 m [13ft] | *For operating unit with other fluids than water, please contact us. [0.022 US GPM- 3 US GPM] | | | | |
| PSI 4.3 - 85 4.3 - 85 Externally adjustable injection rate: % 0.15 - 1.25 0.8 - 5.5 ratio 1 : 128 - 1 : 20 Concentrated additive injection: 1 : 128 - 1 : 20 Mini I/h - Maxi I/h 0.0075 - 8.75 0.8 - 38.5 US FL oz/min 0.0042 - 5 0.45 - 21.8 Package contents: 1 Compact Dosatron - 1 mounting bracket - 1 transparent suction tube 175 cm long [69", ø 6 x 9 mm [1/4"id x 3/8" od] - 1 owner's manual Package size: 16 x 33 x 18.5 cm (6 5/16" x 13" x 7 1/4"]) Package weight: 1 kg [2.2 us lbs] GENERAL Maximum operating water temperature: 40°C [104°F] Maximum operating water temperature: 5°C [41°F] Dosing rate: i.e. Adjustment at 1% = 1 :100 = 1 V concentrate into 100 V water Average dosing accuracy: +/- 5% (charts on demand) Repeatability: +/- 3% (API Standard) Pressure loss: 0.3 - 1.4 bar [4.3 - 20.3 PSI] OTHER INTEGRATED FUNCTIONS Inlet/outlet connections: Inlet/outlet connections: 3/4" M : BSP-NPT ø 20 x 27 mm Built-in airbleeder: yes Motor : hydraulic piston Hydraulic motor capacity: 0.225 | | | | | |
| At your of the second secon | | | | | |
| %0.15 - 1.25 1 : 666 - 1 : 800.8 - 5.5 1 : 128 - 1 : 20Concentrated additive injection:0.0075 - 8.75 0.0042 - 50.8 - 38.5 0.45 - 21.8Mini I/h - Maxi I/h US FL oz/min0.0075 - 8.75 0.0042 - 50.8 - 38.5 0.45 - 21.8Package contents: 1 Compact Dosatron - 1 mounting bracket - 1 transparent suction tube 175 cm long [69"], \emptyset 6 x 9 mm [1/4"id x 3/8" od] - 1 owner's manual Package size: 16 x 33 x 18.5 cm (6 5/16" x 13" x 7 1/4"])Package weight: 1 kg [2.2 us lbs]GENERALMaximum operating water temperature: for operating the unit with higher temperatures, please contact us. Minimum operating water temperature: $0.3 \circ 1.4$ bar [4.3 - 20.3 PSI]Orther INTEGRATED FUNCTIONS Inlet/outlet connections: Motor: Hydraulic motor capacity: $3/4"$ M : BSP-NPT Ø 20 x 27 mm Built-in airbleeder: yesMOTOR Motor: Injection : Injection check valve: Self-priming: Motor:internal personality: simple effet, injection on the upstream Injection check valve: Spring-loaded cone SUCTIONSelf-priming: Maximim viscosity of concentrate:400 cSt at 20°C [68°F] Max. vertical or horizontal suction of the concentrate: 4 m [13ft] | 151 | | 4.3 - 85 | | |
| ratio1:666 - 1:801:128 - 1:20Concentrated additive injection:0.0075 - 8.750.8 - 38.5Mini I/h - Maxi I/h0.0075 - 8.750.45 - 21.8Package contents:1 Compact Dosatron - 1 mounting bracket -1 transparent suction tube 175 cm long [69"], ø 6 x 9 mm [1/4"id x 3/8" od] -1 owner's manual Package size:16 x 33 x 18.5 cm (6 5/16" x 13" x 7 1/4"])Package weight:1 kg [2.2 us lbs]CENERAL40 °C [104°F] for operating the unit with higher temperatures, please contact us.Minimum operating water temperature:5°C [41°F] bosing rate:Dosing rate:i.e. Adjustment at 1% = 1 : 100 = 1 V concentrate into 100 V waterAverage dosing accuracy:+/- 5% (charts on demand) Repeatability:Pressure loss:0.3 - 1.4 bar [4.3 - 20.3 PSI]OTHER INTEGRATED FUNCTIONS Inlet/outlet connections:3/4" M : BSP-NPT ø 20 x 27 mm Built-in airbleeder:Motor :hydraulic piston Hydraulic motor capacity:0.225 I [0.059 US Gallons] (1 cycle)DOSING Injection :internal posing plunger:simple effet, injection on the upstream | | | 00 55 | | |
| Concentrated additive injection: Mini I/h - Maxi I/h 0.0075 - 8.75 0.8 - 38.5 US FL.oz/min 0.0042 - 5 0.45 - 21.8 Package contents: 1 Compact Dosatron - 1 mounting bracket - 1 transparent suction tube 175 cm long [69"], ø 6 x 9 mm [1/4"id x 3/8" od] - 1 owner's manual Package size: 16 x 33 x 18.5 cm (6 5/16" x 13" x 7 1/4"]) Package weight: 1 kg [2.2 us lbs] GENERAL Maximum operating water temperature: for operating the unit with higher temperatures, please contact us. Minimum operating water temperature: 5 °C [41 °F] Dosing rate: i.e. Adjustment at 1% = 1 : 100 = 1 V concentrate into 100 V water Average dosing accuracy: +/- 5% (charts on demand) Repeatability: +/- 3% (API Standard) Pressure loss: 0.3 - 1.4 bar [4.3 - 20.3 PSI] OTHER INTEGRATED FUNCTIONS Inlet/outlet connections: 3/4" M : BSP-NPT ø 20 x 27 mm Built-in airbleeder: yes Motor : hydraulic piston Hydraulic motor capacity: 0.225 I [0.059 US Gallons] (1 cycle) DOSING internal Dosing plunger: simple effet, injection on t | | | | | |
| Mini I/h - Maxi I/h0.0075 - 8.750.8 - 38.5US FL oz/min0.0042 - 50.45 - 21.8Package contents: 1 Compact Dosatron - 1 mounting bracket -1 transparent suction tube 175 cm long [69"], ø 6 x 9 mm [1/4"id x 38" od] -1 owner's manual Package size: 16 x 33 x 18.5 cm (6 5/16" x 13" x 7 1/4"])Package weight: 1 kg [2.2 us lbs]GENERALMaximum operating water temperature:40 °C [104°F]for operating the unit with higher temperatures, please contact us.Minimum operating water temperature:5 °C [41°F]Dosing rate:i.e. Adjustment at 1% = 1 : 100= 1 V concentrate into 100 V waterAverage dosing accuracy:+/- 5% (charts on demand)Repeatability:+/- 3% (API Standard)Pressure loss:0.3 - 1.4 bar [4.3 - 20.3 PSI]OTHER INTEGRATED FUNCTIONSInlet/outlet connections:3/4" M : BSP-NPT ø 20 x 27 mmBuilt-in airbleeder:yesMOTORMotor :hydraulic pistonHydraulic motor capacity:0.225 I [0.059 US Gallons] (1 cycle)DOSINGInjection :internalDosing plunger:simple effet, injection on the upstreamInjection check valve:spring-loaded coneSUCTIONyesMaximim viscosity of concentrate:400 cSt at 20°C [68°F]Max. vertical or horizontal suction of the concentrate:4 m [13ft] | | | 1.120 1.20 | | |
| US FL.oz/min 0.0042 - 5 0.45 - 21.8 Package contents: 1 Compact Dosatron - 1 mounting bracket - 1 transparent suction tube 175 cm long [69"], ø 6 x 9 mm [1/4"id x 3/8" od] - 1 owner's manual Package size: 16 x 33 x 18.5 cm (6 5/16" x 13" x 7 1/4"]) Package weight: 1 kg [2.2 us lbs] GENERAL Maximum operating water temperature: 40°C [104°F] for operating the unit with higher temperatures, please contact us. Minimum operating water temperature: 5°C [41°F] Dosing rate: i.e. Adjustment at 1% = 1 : 100 = 1 V concentrate into 100 V water Average dosing accuracy: +/- 5% (charts on demand) Repeatability: +/- 3% (API Standard) Pressure loss: 0.3 - 1.4 bar [4.3 - 20.3 PSI] OTHER INTEGRATED FUNCTIONS Inlet/outlet connections: 3/4" M : BSP-NPT ø 20 x 27 mm Built-in airbleeder: yes MOTOR Motor : hydraulic piston Hydraulic motor capacity: 0.225 I [0.059 US Gallons] (1 cycle) DOSING Injection : internal Dosing plunger: simple effet, injection on the upstream Injection check valve: spring-loaded cone SUCTION Self-priming: yes Maximim viscosity of concentrate: 400 cSt at 20°C [68°F] Max. vertical or horizontal suction of the concentrate: 4 m [13ft] | | | 0.8 - 38.5 | | |
| Package contents: 1 Compact Dosatron - 1 mounting bracket - 1 transparent suction tube 175 cm long [69"], ø 6 x 9 mm [1/4"id x 3/8" od] - 1 owner's manual Package size: 16 x 33 x 18.5 cm (6 5/16" x 13" x 7 1/4"]) Package weight: 1 kg [2.2 us lbs] GENERAL Maximum operating water temperature: 40°C [104°F] for operating the unit with higher temperatures, please contact us. Minimum operating water temperature: 5°C [41°F] Dosing rate: i.e. Adjustment at 1% = 1 :100 = 1 V concentrate into 100 V water Average dosing accuracy: +/- 5% (charts on demand) Repeatability: +/- 5% (charts on demand) Pressure loss: 0.3 – 1.4 bar [4.3 – 20.3 PSI] OTHER INTEGRATED FUNCTIONS Inlet/outlet connections: 3/4" M : BSP-NPT Ø 20 x 27 mm Built-in airbleeder: yes MOTOR hydraulic piston Hydraulic motor capacity: 0.225 I [0.059 US Gallons] (1 cycle) DOSING internal Dosing plunger: simple effet, injection on the upstream Injection : internal Dosing plunger: simple effet, injection on the upstream | | | | | |
| 1 transparent suction tube 175 cm long [69"], \emptyset 6 x 9 mm [1/4"id x 3/8" od] - 1 owner's manual Package size: 16 x 33 x 18.5 cm (6 5/16" x 13" x 7 1/4"]) Package weight: 1 kg [2.2 us lbs] GENERAL Maximum operating water temperature: 40°C [104°F] for operating the unit with higher temperatures, please contact us. Minimum operating water temperature: 5°C [41°F] Dosing rate: i.e. Adjustment at 1% = 1 : 100 average dosing accuracy: +/- 5% (charts on demand) Repeatability: +/- 5% (charts on demand) Pressure loss: 0.3 - 1.4 bar [4.3 - 20.3 PSI] OTHER INTEGRATED FUNCTIONS Inlet/outlet connections: Motor : hydraulic piston Hydraulic motor capacity: 0.225 I [0.059 US Gallons] (1 cycle) DOSING internal Injection : internal Dosing plunger: simple effet, injection on the upstream Injection : spring-loaded cone Self-priming: yes Maximim viscosity of concentrate: 400 cSt at 20°C [68°F] Max. vertical or horizontal suction of the concentrate: 4 m [13ft] | Package contents: 1 Compact | Dosatron - 1 mounting | g bracket - | | |
| Package weight: 1 kg [2.2 us lbs] GENERAL Maximum operating water temperature: 40 °C [104 °F] for operating the unit with higher temperatures, please contact us. Minimum operating water temperature: 5 °C [41 °F] Dosing rate: i.e. Adjustment at 1% = 1 : 100 = 1 V concentrate into 100 V water Average dosing accuracy: +/- 5% (charts on demand) Repeatability: +/- 3% (API Standard) Pressure loss: 0.3 - 1.4 bar [4.3 - 20.3 PSI] OTHER INTEGRATED FUNCTIONS Inlet/outlet connections: 3/4" M : BSP-NPT Ø 20 x 27 mm Built-in airbleeder: yes MOTOR Motor : hydraulic piston Hydraulic motor capacity: 0.225 I [0.059 US Gallons] (1 cycle) DOSING Injection : internal Dosing plunger: simple effet, injection on the upstream Injection check valve: spring-loaded come SUCTION SUCTION Suff. Yes and the suff. Suff | 1 transparent suction tube 175 | cm long [69"], ø 6 x 9 m | m [1/4"id x 3/8" od] - | | |
| GENERALMaximum operating water temperature: $40 \circ C [104 \circ F]$ for operating the unit with higher temperatures, please contact us.Minimum operating water temperature: $5 \circ C [41 \circ F]$ Dosing rate:i.e. Adjustment at $1\% = 1 : 100$ $= 1 V concentrate into 100 V waterAverage dosing accuracy:+/- 5\% (charts on demand)Repeatability:+/- 3\% (API Standard)Pressure loss:0.3 - 1.4 bar [4.3 - 20.3 PSI]OTHER INTEGRATED FUNCTIONSInlet/outlet connections:3/4" M : BSP-NPT ø 20 x 27 mmBuilt-in airbleeder:yesMOTORMotor :hydraulic pistonHydraulic motor capacity:0.225 I [0.059 US Gallons] (1 cycle)DOSINGInjection :internalsimple effet, injection on the upstreamInjection check valve:Self-priming:yesMaximim viscosity of concentrate:400 \text{ cSt at } 20^\circ C [68^\circ F]Max. vertical or horizontal suction of the concentrate:4 m [13ft]$ | 1 owner's manual Package size: | 16 x 33 x 18.5 cm (6 5 | /16" x 13" x 7 1/4"]) | | |
| Maximum operating water temperature: $40 \circ C [104 \circ F]$ for operating the unit with higher temperatures, please contact us.Minimum operating water temperature: $5 \circ C [41 \circ F]$ Dosing rate:i.e. Adjustment at $1\% = 1 : 100$ $= 1 V concentrate into 100 V waterAverage dosing accuracy:+/- 5\% (charts on demand)Repeatability:+/- 3\% (API Standard)Pressure loss:0.3 - 1.4 bar [4.3 - 20.3 PSI]OTHER INTEGRATED FUNCTIONSInlet/outlet connections:3/4" M : BSP-NPT ø 20 x 27 mmBuilt-in airbleeder:yesMOTORMotor :hydraulic pistonHydraulic motor capacity:0.225 I [0.059 US Gallons] (1 cycle)DOSINGInjection :internalDosing plunger:simple effet, injection on the upstreamInjection :simple effet, injection on the upstreamSelf-priming:yesMaximim viscosity of concentrate:400 cSt at 20^{\circ}C [68^{\circ}F]Max. vertical or horizontal suction of the concentrate:4 m [13ft]$ | 5 5 51 | | | | |
| for operating the unit with higher temperatures, please contact us. Minimum operating water temperature: 5°C [41°F] Dosing rate: i.e. Adjustment at 1% = 1 :100 = 1 V concentrate into 100 V water Average dosing accuracy: +/- 5% (charts on demand) Repeatability: +/- 3% (API Standard) Pressure loss: 0.3 – 1.4 bar [4.3 – 20.3 PSI] OTHER INTEGRATED FUNCTIONS Inlet/outlet connections: 3/4" M : BSP-NPT Ø 20 x 27 mm Built-in airbleeder: yes MOTOR Motor : hydraulic piston Hydraulic motor capacity: 0.225 I [0.059 US Gallons] (1 cycle) DOSING Injection : internal Dosing plunger: simple effet, injection on the upstream Injection check valve: spring-loaded cone SUCTION Self-priming: yes Maximim viscosity of concentrate: 400 cSt at 20°C [68°F] Max. vertical or horizontal suction of the concentrate: 4 m [13ft] | - | | | | |
| Dosing rate: i.e. Adjustment at 1% = 1 : 100 Average dosing accuracy: +/- 5% (charts on demand) Repeatability: +/- 5% (charts on demand) Pressure loss: 0.3 - 1.4 bar [4.3 - 20.3 PSI] OTHER INTEGRATED FUNCTIONS Inlet/outlet connections: Built-in airbleeder: yes MOTOR yes Motor : hydraulic piston Hydraulic motor capacity: 0.225 I [0.059 US Gallons] (1 cycle) DOSING internal Injection : internal Dosing plunger: simple effet, injection on the upstream Injection science: yes SUETION Suff-priming: Suff-priming: yes Maximim viscosity of concentrate: 400 cSt at 20°C [68°F] Max. vertical or horizontal suction of the concentrate: 4 m [13ft] | | | | | |
| = 1 V concentrate into 100 V water Average dosing accuracy: +/- 5% (charts on demand) Repeatability: +/- 3% (API Standard) Pressure loss: 0.3 – 1.4 bar [4.3 – 20.3 PSI] OTHER INTEGRATED FUNCTIONS Inlet/outlet connections: Inlet/outlet connections: 3/4" M : BSP-NPT ø 20 x 27 mm Built-in airbleeder: yes MOTOR Motor : Hydraulic motor capacity: 0.225 I [0.059 US Gallons] (1 cycle) DOSING Injection : Injection : internal Dosing plunger: simple effet, injection on the upstream Injection check valve: spring-loaded cone SUCTION Self-priming: yes Maximim viscosity of concentrate: 400 cSt at 20°C [68°F] Max. vertical or horizontal suction of the concentrate: 4 m [13ft] | | | | | |
| Average dosing accuracy: +/- 5% (charts on demand) Repeatability: +/- 3% (API Standard) Pressure loss: 0.3 – 1.4 bar [4.3 – 20.3 PSI] OTHER INTEGRATED FUNCTIONS Inlet/outlet connections: Inlet/outlet connections: 3/4" M : BSP-NPT ø 20 x 27 mm Built-in airbleeder: yes MOTOR hydraulic piston Hydraulic motor capacity: 0.225 I [0.059 US Gallons] (1 cycle) DOSING internal Dosing plunger: simple effet, injection on the upstream Injection check valve: spring-loaded cone SUCTION yes Maximim viscosity of concentrate: 400 cSt at 20°C [68°F] Max. vertical or horizontal suction of the concentrate: 4 m [13ft] | Dosing rate: i.e. Adjustment at 1% = 1 : 100 | | | | |
| Repeatability: +/- 3% (API Standard) Pressure loss: 0.3 – 1.4 bar [4.3 – 20.3 PSI] OTHER INTEGRATED FUNCTIONS Inlet/outlet connections: Inlet/outlet connections: 3/4" M : BSP-NPT Ø 20 x 27 mm Built-in airbleeder: yes MOTOR hydraulic piston Hydraulic motor capacity: 0.225 I [0.059 US Gallons] (1 cycle) DOSING internal Dosing plunger: simple effet, injection on the upstream Injection check valve: spring-loaded cone SUCTION Self-priming: yes Maximim viscosity of concentrate: 400 cSt at 20°C [68°F] Max. vertical or horizontal suction of the concentrate: 4 m [13ft] | | | | | |
| Pressure loss: 0.3 – 1.4 bar [4.3 – 20.3 PSI] OTHER INTEGRATED FUNCTIONS Inlet/outlet connections: 3/4" M : BSP-NPT Ø 20 x 27 mm Built-in airbleeder: yes MOTOR Motor : hydraulic piston Hydraulic motor capacity: 0.225 I [0.059 US Gallons] (1 cycle) DOSING Injection : internal Dosing plunger: simple effet, injection on the upstream Injection check valve: spring-loaded cone SUCTION Self-priming: yes Maximim viscosity of concentrate: 400 cSt at 20°C [68°F] Max. vertical or horizontal suction of the concentrate: 4 m [13ft] | | | | | |
| OTHER INTEGRATED FUNCTIONS Inlet/outlet connections: 3/4" M : BSP-NPT Ø 20 x 27 mm Built-in airbleeder: yes MOTOR hydraulic piston Hydraulic motor capacity: 0.225 I [0.059 US Gallons] (1 cycle) DOSING internal Dosing plunger: simple effet, injection on the upstream Injection check valve: spring-loaded cone SUETION Self-priming: Yes Maximim viscosity of concentrate: 400 cSt at 20°C [68°F] Max. vertical or horizontal suction of the concentrate: | | | | | |
| Inlet/outlet connections: 3/4" M : BSP-NPT ø 20 x 27 mm Built-in airbleeder: yes MOTOR hydraulic piston Motor : hydraulic piston Hydraulic motor capacity: 0.225 I [0.059 US Gallons] (1 cycle) DOSING internal Dosing plunger: simple effet, injection on the upstream Injection check valve: spring-loaded cone SUCTION Self-priming: Self-priming: yes Maximim viscosity of concentrate: 400 cSt at 20°C [68°F] Max. vertical or horizontal suction of the concentrate: 4 m [13ft] | | | | | |
| Built-in airbleeder: yes MOTOR hydraulic piston Motor : hydraulic piston Hydraulic motor capacity: 0.225 I [0.059 US Gallons] (1 cycle) DOSING internal Injection : internal Dosing plunger: simple effet, injection on the upstream Injection check valve: spring-loaded cone SUCTION Self-priming: Maximim viscosity of concentrate: 400 cSt at 20°C [68°F] Max. vertical or horizontal suction of the concentrate: 4 m [13ft] | | | | | |
| MOTOR hydraulic piston Motor : hydraulic piston Hydraulic motor capacity: 0.225 I [0.059 US Gallons] (1 cycle) DOSING internal Injection : internal Dosing plunger: simple effet, injection on the upstream Injection check valve: spring-loaded cone SUCTION Self-priming: yes Maximim viscosity of concentrate: 400 cSt at 20°C [68°F] Max. vertical or horizontal suction of the concentrate: 4 m [13ft] | | | | | |
| Motor : hydraulic piston Hydraulic motor capacity: 0.225 I [0.059 US Gallons] (1 cycle) DOSING Injection : Injection : internal Dosing plunger: simple effet, injection on the upstream Injection check valve: spring-loaded cone SUCTION Self-priming: Maximim viscosity of concentrate: 400 cSt at 20°C [68°F] Max. vertical or horizontal suction of the concentrate: 4 m [13ft] | | | yes | | |
| Hydraulic motor capacity: 0.225 I [0.059 US Gallons] (1 cycle) DOSING Injection : Injection : internal Dosing plunger: simple effet, injection on the upstream Injection check valve: spring-loaded cone SUCTION Self-priming: Maximim viscosity of concentrate: 400 cSt at 20°C [68°F] Max. vertical or horizontal suction of the concentrate: 4 m [13ft] | | | hudurulis ni t | | |
| DOSING Injection : internal Dosing plunger: simple effet, injection on the upstream Injection check valve: spring-loaded cone SUCTION self-priming: Self-priming: yes Maximim viscosity of concentrate: 400 cSt at 20°C [68°F] Max. vertical or horizontal suction of the concentrate: 4 m [13ft] | | | | | |
| Injection : internal Dosing plunger: simple effet, injection on the upstream Injection check valve: spring-loaded cone SUCTION self-priming: Self-priming: yes Maximim viscosity of concentrate: 400 cSt at 20°C [68°F] Max. vertical or horizontal suction of the concentrate: 4 m [13ft] | , , , | 0.2251[0.059 | US Gallons] (1 cycle) | | |
| Dosing plunger: simple effet, injection on the upstream Injection check valve: spring-loaded cone SUCTION self-priming: Self-priming: yes Maximim viscosity of concentrate: 400 cSt at 20°C [68°F] Max. vertical or horizontal suction of the concentrate: 4 m [13ft] | | | | | |
| Injection check value: spring-loaded cone SUCTION Self-priming: Maximim viscosity of concentrate: 400 cSt at 20°C [68°F] Max. vertical or horizontal suction of the concentrate: 4 m [13ft] | | | | | |
| SUCTION yes Self-priming: yes Maximim viscosity of concentrate: 400 cSt at 20°C [68°F] Max. vertical or horizontal suction of the concentrate: 4 m [13ft] | | | | | |
| Self-priming: yes Maximim viscosity of concentrate: 400 cSt at 20°C [68°F] Max. vertical or horizontal suction of the concentrate: 4 m [13ft] | | | spring-loaded cone | | |
| Maximim viscosity of concentrate: 400 cSt at 20°C [68°F] Max. vertical or horizontal suction of the concentrate: 4 m [13ft] | | | | | |
| Max. vertical or horizontal suction of the concentrate: 4 m [13ft] | | | | | |
| i i | | | | | |
| Strainer: ves – foot strainer with weight | | | | | |
| , | | | | | |

STANDARD MATERIAL

Housing: polypropylene, EPDM Motor piston: polypropylene, peek, stainless steel, teflon, EPDM HT Injection area: polypropylene, polyethylene, hastelloy (check valve spring) Injection hose: PVC

ON

AVAILABLE OPTIONS

■ : option ● : standard ★ : not available for this model

Optimized compatibility

- AF : Recommended seals for alkaline concentrate
- VF : Recommended seals for acid concentrate
- Injection hose: Special material hose and foot strainer available

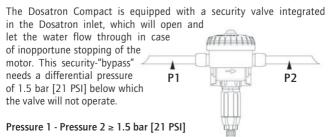
Optimized installation

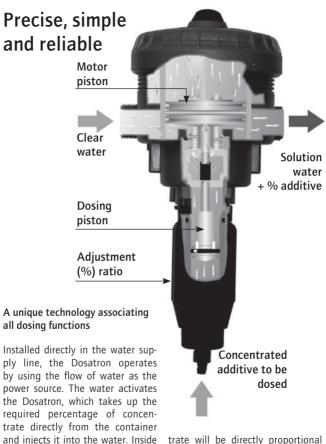
- **BP** : integrated by-pass
- Other: please contact us

These options allow adapting your Dosatron to your needs. Contact our technical service to help determine what option you may need.

Each Dosatron unit is factory tested.

NOTA





trate will be directly proportional to the volume of water entering the Dosatron, regardless of variations in flow or pressure, which may occur in the main line.

the Dosatron, the concentrate

is mixed with the water, and the

water pressure forces the solution

downstream. The dose of concen-

PRECAUTIONS

1 - GENERAL REMARKS

- When connecting a Dosatron either to the public water supply or to its own water source, you must respect the regulations in force concerning protection of the source i.e. backflow prevention, etc. - When connecting the Dosatron to the water supply, ensure that the water flows in the direction of the arrows on the unit.

- In a case where the water installation is higher than the Dosatron itself, there is a possible risk of water and concentrate flowing back through the Dosatron. In this case, installing a non-return valve downstream is recommended.

- It is recommended that you should place an anti-siphon valve on the downstream side of the dosing pump in installations in which there is a risk of siphoning.

- Do not install the Dosatron just above an acid container, (risk of acid fumes attacking the Dosatron) and protect it from possible contact with corrosive products.

- Protect the Dosatron from freezing temperatures by draining it and store it away from sources of excessive heat.

- Do not install the Dosatron on the suction side of the supply pump (risk of siphoning).

- During any intervention the operator must stay in front of the

Dosatron and wear protective eyewear and gloves.

- IMPORTANT ! Use no tool or metallic utensils.

- It is the responsibility of the owner/operator to replace the injection seals annually to ensure precise injection.

- The setting of the Dosatron's dosing rate is the sole responsibility of the user. The user has to respect the recommendations given by the manufacturer of the chemical product.

 It is the responsibility of the owner/ operator to check that the flow and pressure of the installation do not exceed the Dosatron characteristics.
 Adjustmentmust be made when the made under the posterior

there is no pressure in the Dosatron. Turn off the water supply and allow the pressure to drop to zero.

- It is the responsibility of the owner/operator of the Dosatron, to determine the correct amount of solution and injection ratio to obtain the desired result.

- An air inlet, an impurity or a chemical attack on seal can interrupt the dosing function. It is recommended to periodically check that the solution is being correctly drawn up into the Dosatron.

- Change the suction tube as soon as it seems damaged by the chemical.

- Relieve the pressure after use (advised).

PRECAUTIONS (cont...)

1 - GENERAL REMARKS (cont...)-Rinsing of the Dosatron is required: . when changing chemicals,

. before handling the Dosatron, to avoidany contact with the chemical.

- Before applying any aggressive chemicals, please consult your distributor to confirm compatibility with the dosing pump.

- All assembly should be done without tools, hand tighten only.

2 - WATER WITH HIGH PARTICLE CONTENT

- A (ex.: 50 mesh - 300 microns depending on your water quality) water filter must be installed upstream from the Dosatron (see accessories), if a filter is not installed abrasive substances will cause the Dosatron to deteriorate prematurely.

3 - WATER-HAMMER / EXCESSIVE FLOW

- For installations subject to water hammer a protection device such as a check valve or union ball check must be fitted (pressure/flow control system).

- For automatic installations, slow opening and closing solenoid valves are preferable.

- In an installation where a Dosatron serves several sectors, the closing of one sector and the

opening of another sector must be done at the same time (simultaneous operation of the solenoid valves).

4 - INSTALLATION LOCATION

The location of the Dosatron and concentrate container should be accessible, but should never present a risk of pollution or contamination.
It is recommended to label all water lines with a warning about the injected solution i.e. Not For Human Consumption.

5 - MAINTENANCE

- Rinse the injection areas after using the Dosatron. To do this, insert suction tube into a container of clean water and inject about 1 liter [0.264 US Gallons].

- Routine maintenance once a year will add to the life of your Dosatron. Replace the dosing seals as well as the suction tube annually to ensure proper injection.

6 - SERVICE

- This Dosatron was tested prior to packaging.

- Complete maintenance and seal kits are available.

- Call your DOSATRON[®] distributor for service or parts.

PREMIÈRE MISE EN SERVICE

ATTENTION: Check that the bypass is in "ON"-position.

- Partially open the water inlet valve.

- Press the bleed button on the top of the DOSATRON.

- When a constant flow of water is seen coming from around the bleed button (no more «spitting» of air), release the button.

- Open the water inlet valve slowly, the DOSATRON is self-priming.

- Operate the DOSATRON until the product to be injected is drawn up into the injection part (the product is visible through the plastic tube).

- The DOSATRON makes a characteristic "click-clack" noise when working. **NOTE:** The time required to prime the suction tube depends on the water flow-rate, the ratio setting and the length of the suction tube. To bleed the air from the suction tube and accelerate the priming, set the injection rate at maximum. Once the DOSATRON is primed, adjust to the required injection rate (see § ADJUSTING THE INJECTION RATE).

ADJUSTING THE INJECTION RATE

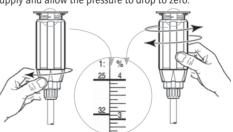
IMPORTANT ! Use no tools

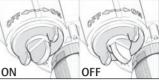
Adjustment must be made when there is no pressure in the Dosatron.

- Turn off the water supply and allow the pressure to drop to zero.

- Unscrew the blocking ring.

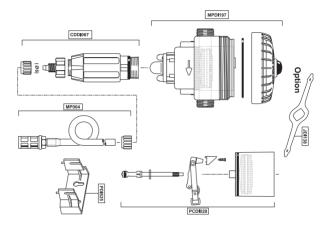
- Screw or unscrew the adjusting nut so as to bring the top of the nut into line with the desired injection rate. - Tighten the blocking ring.

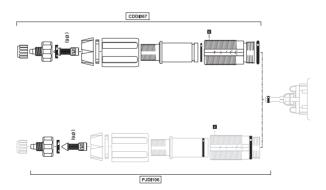






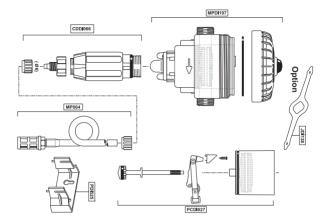
PARTS DIAGRAM D 07 RE 125

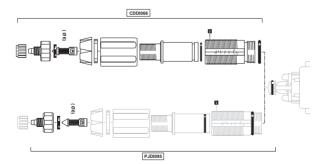




© DOSATRON INTERNATIONAL / 10

PARTS DIAGRAM D 07 RE 5





© DOSATRON INTERNATIONAL / 11

Troubleshooting

Note: the Dosatron Compact is equipped with a security valve integrated in the Dosatron inlet, which will open and let the water flow through in case of inopportune stopping of the motor. This security-"bypass" needs a differential pressure of 1.5 bar below which the valve will not operate.

| SYMPTOM | CAUSE | SOLUTION |
|---|--|--|
| Motor piston | | |
| DOSATRON does not start or stops | The Dosatron is not on "ON" | Put the button on "ON" |
| | Air has not been bled from unit | Bleed air from unit, by bleed button |
| | Maximum flow exceeded. | Reduce flow, restart unit Return the Dosatron to your distributor |
| | Motor piston stalled or damaged | Return unit to your service center for repair |
| | Leak at the security valve | Check or clean the valve seal Return the Dosatron to your distributor |
| No water at the outlet | Network pressure is not sufficient | Increase the pression to more than 0.3 bar |
| Injection | | |
| Water flowing back into concentrate container | Contaminated, worn, or missing check valve parts | Clean or replace them |
| No suction of concentrate | The motor piston has stopped | See motor piston section |
| | Air leak (inlet) in the suction tube | Check the tightness be- tween nut and suction hose |
| | Blocked suction tube or clogged strainer | Clean or replace it |
| | Missing or worn suction check valve seal | Clean or replace it |

| SYMPTOM | CAUSE | SOLUTION |
|---|---|--|
| Injection | | |
| No suction of concentrate | Missing or worn plunger seal | Clean or replace it |
| | Worn injection stem | Replace it |
| Under injection | Suction of air | Check the tightness of the nuts in the injection area Check suction tube |
| | Dirty or worn check valve seal. | Clean or replace it. |
| | Maximum flow exceeded (cavitation) | Reduce flow |
| | Worn plunger seal | Replace it |
| | Worn injection stem | Replace it |
| Leaks | | |
| Leaks between motor part and injection part | Injection sleeve seal is damaged or positioned incorrectly | Replace it |
| Leaks between the adjusting nut and the blocking ring | Injection stem seal damaged, positioned incorrectly or missing | Replace it |
| Leaks between pump body and top cap | Top cap seal is damaged, positioned incorrectly or missing | Unscrew the top cap, clean the seal seating, replace or change the seal. Position correctly the top cap. |

THE MANUFACTURER DECLINES ALL RESPONSIBILITY IF THE DOSATRON IS USED IN CONDITIONS THAT DO NOT CORRESPOND TO THE OPERATING INSTRUCTIONS AS INDICATED IN THIS MANUAL.

Limited warranty

DOSATRON INTERNATIONAL SAS will provide for replacement of all parts shown to be defective in material or workmanship during a period of twelve months from the date of purchase by the original purchaser. To obtain warranty replacement of a part. the DOSATRON must be returned with original proof of purchase receipt to the manufacturer or authorized distributor and thereafter recognized as defective after examination by the technical services of the manufacturer or distributor. The DOSATRON must be flushed of any chemical and sent to the manufacturer or distributor prepaid, but will be returned free of charge once repairs are made if found to be covered by the warranty. Any repairs made under warranty will not extend the initial warranty period.

This warranty only covers circumstances where the part has failed due to defects caused by the manufacturing process. This warranty is invalid if the defects are found to be due to the product's misuse, inappropriate use of tools, lack of maintenance or defective installation or environmental accidents or corrosion by foreign bodies and liquids found within or in proximity to the DOSATRON. Before using any aggressive chemicals, please consult your distributor to confirm compatibility with the dosing pump. The seals and "o-rings" are not covered under warranty, nor is damage to the DOSATRON caused by water impurities such as sand. A filter (ex.: 300 mesh - 60 microns depending on your water quality) must be used in front of the DOSATRON for the warranty to be valid. DOSATRON INTERNATIONAL S.A.S. declines any responsibility if the DOSATRON is not used in compliance with the operating instructions and tolerances as indicated in this owner's manual.

This warranty gives you specific legal rights and you may also have other rights which vary from state to state. But any implied warranty or merchantability or fitness for a particular purpose applicable to this product is limited in duration to the time period of this written warranty or any implied warranty.

There is no warranty express or implied relating in any way to products used in conjunction with DOSATRON INTERNATIONAL S.A.S. products.

The manufacturer or authorized distributor shall not be liable for incidental or consequential damage, such as any economic loss, resulting from breach of this written warranty or any implied warranty.

There are no warranties, express or implied, which extend beyond those described above.