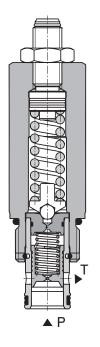
SR4A-B2

7/8-14 UNF • Q 100 l/min (26 GPM) • p 350 bar (5100 PSI)

#### Model S



### **Technical Features**

- > Excellent stability throughout flow range with rapid response to dynamic pressure changes
- > Low hysteresis, accurate pressure control and low pressure drop through CFD optimized flow paths
- > Wide pressure range up to 350 bar
- > High flow capacity
- > Hardened precision parts
- > Ideal for use as control valve where accuracy and repeatability is required
- › Adjustable by allen key hand screw
- > In the standard version, the valve is zinc-coated for 240 h protection acc. to ISO 9227

### **Functional Description**

A pilot-operated, spool-type hydraulic relief valve in the form of a screw-in cartridge intended for use as a pressure limiting device. Fast-acting with low hysteresis. Because of the absence of any internal seals, the valve shows excellent reseating and repeatability characteristics. It may be used as a main pressure control element but due to its two stage design it is not recommended for safety applications where operating speed is critical.



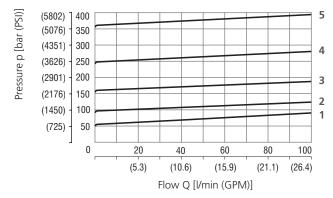
# **Technical Data**

Valve size / Cartridge cavity		7/8-14 UNF-2A / B2
Max. flow	l/min (GPM)	100 (26)
Max. operating pressure	bar (PSI)	350 (5080)
Max. pressure (T port)	bar (PSI)	100 (1450)
Fluid temperature range (NBR)	°C (°F)	-30 +100 (-22 212)
Fluid temperature range (FPM)	°C (°F)	-20 +120 (-4 248)
Mass	kg (lbs)	0.24 (0.53)

		Datasheet	Туре
General information		GP_0060	Products and operating conditions
Valve bodies	In-line mounted	SB_0018	SB-B2*
	Sandwich mounted	SB-04(06)_0028	SB-*B2*
Cavity details / Form tools		SMT_0019	SMT-B2*
Spare parts		SP_8010	

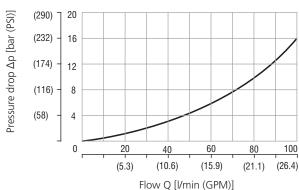
# **Characteristics** measured at $v = 32 \text{ mm}^2/\text{s}$ (156 SUS)

#### Relief pressure related to flow rate



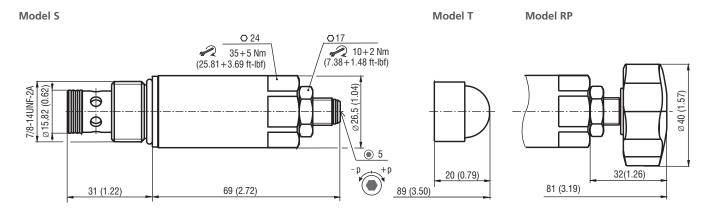
	Pressure range	
5	35	
4	25	
3	16	
2	10	
1	6	

#### Minimum set and circulation pressure

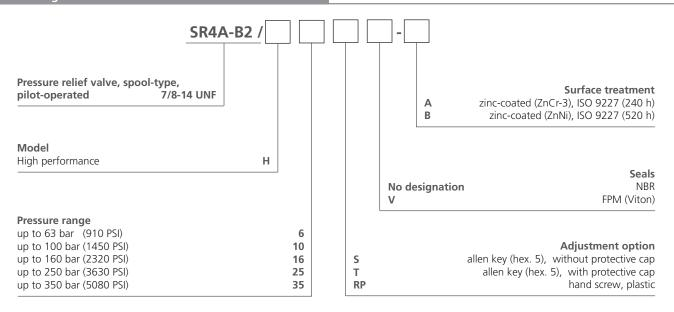


Page 1 www.argo-hytos.com





# **Ordering Code**



www.argo-hytos.com